Transport coefficients for inelastic Maxwell mixtures

Vicente Garzó*
Departamento de Física, Universidad de Extremadura, E-06071 Badajoz, Spain

Antonio Astillero[†]
Departamento de Informática, Centro Universitario de Mérida,
Universidad de Extremadura, E-06800 Mérida, Spain
(Dated: February 2, 2008)

The Boltzmann equation for inelastic Maxwell models is used to determine the Navier-Stokes transport coefficients of a granular binary mixture in d dimensions. The Chapman-Enskog method is applied to solve the Boltzmann equation for states near the (local) homogeneous cooling state. The mass, heat, and momentum fluxes are obtained to first order in the spatial gradients of the hydrodynamic fields, and the corresponding transport coefficients are identified. There are seven relevant transport coefficients: the mutual diffusion, the pressure diffusion, the thermal diffusion, the shear viscosity, the Dufour coefficient, the pressure energy coefficient, and the thermal conductivity. All these coefficients are exactly obtained in terms of the coefficients of restitution and the ratios of mass, concentration, and particle sizes. The results are compared with known transport coefficients of inelastic hard spheres obtained analytically in the leading Sonine approximation and by means of Monte Carlo simulations. The comparison shows a reasonably good agreement between both interaction models for not too strong dissipation, especially in the case of the transport coefficients associated with the mass flux.

KEY WORDS: Navier-Stokes transport coefficients; Granular mixtures; Inelastic Maxwell models; Boltzmann equation.

Running title: Inelastic Maxwell mixtures

I. INTRODUCTION

The evaluation of the transport coefficients from the Boltzmann equation for inelastic hard spheres (IHS) is quite involved. In fact, to get explicit results one usually considers the leading order in a Sonine polynomial expansion of the velocity distribution function. These difficulties increase when one considers multicomponent systems since not only the number of transport coefficients is larger than for a single gas but they are also functions of more parameters such as composition, masses, sizes, and the coefficients of restitution. As in the elastic case, a possible way to partially overcome these problems is to consider other interaction models that simplify the complex mathematical structure of the Boltzmann collision integrals for IHS. For this reason, the so-called inelastic Maxwell models (IMM) have been widely used in the past few years as a toy model to characterize the influence of the inelasticity of collisions on the physical properties of granular fluids. The IMM share with elastic Maxwell molecules the property that the collision rate is velocity independent but, on the other hand, their collision rules are the same as for IHS. In this sense, although these IMM do not correspond to any microscopic potential interaction, it has been shown by several authors 1,2,3,4,5,6,7,8,9 that the cost of sacrificing physical realism is in part compensated by the amount of exact analytical results.

Most of the studies carried out by considering IMM have been devoted to homogeneous states, especially in the analysis of the overpopulated high energy tails. 4,6,7,8,10,11 However, much less is known in the case of *inhomogeneous* situations and, more specifically, on the dependence of the transport coefficients on dissipation. For a monocomponent granular gas subjected to simple shear flow, the IMM have been used to calculate the rheological properties (shear and normal stresses) in three dimensions. ¹² More recently, this study has been extended ¹³ to multicomponent systems, the exact results of IMM showing a close agreement with those obtained analytically for IHS in the first Sonine approximation ¹⁴ and by means of Monte Carlo simulations. ^{14,15} All these results are restricted to steady shear flow problems without any limitation on the strength of the shear rate. For general inhomogeneous problems and in the case of a monocomponent gas, the Boltzmann equation for IMM has been solved ¹⁶ from the Chapman-Enskog method ¹⁷ for states near the (local) homogeneous cooling state. Explicit expressions of the Navier-Stokes transport coefficients of IMM in d dimensions have been obtained for unforced systems as well as for systems driven by thermostats. In contrast to the findings of Ref. 13, the comparison with the transport coefficients of IHS ^{18,19} shows that their dependence on inelasticity is captured by the IMM only in a mild qualitative way. This fact stimulates the determination of the exact expressions of the transport coefficients for inelastic granular mixtures.

The goal of this paper is to derive the hydrodynamic equations for a d-dimensional binary mixture of inelastic Maxwell gases at low-density. As in the single gas case, ¹⁶ a normal solution to the coupled set of Boltzmann equations for the two species is obtained by using the standard Chapman-Enskog method ¹⁷ conveniently generalized to inelastic

collisions. In the first order of the spatial gradients of the hydrodynamic fields, we get the corresponding Navier-Stokes hydrodynamic equations with explicit expressions for the relevant transport coefficients of the mixture. For molecular fluid mixtures, the specific set of gradients contributing to each flux is restricted by fluid symmetry, time reversal invariance (Onsager relations), and the form of entropy production.²⁰ However, in the case of inelastic collisions, only fluid symmetry holds and so there is more flexibility in representing the fluxes and identifying the corresponding transport coefficients. In the case of the pressure tensor, fluid symmetry considerations implies that its form to first order in the gradients is the same as for the monocomponent gas. In the case of mass and heat fluxes, several different (but equivalent) choices of hydrodynamic fields can be used and some care must be taken when comparing transport coefficients coming from different representations. As in the case of IHS,²¹ we take the gradients of the mole fraction. the (hydrostatic) pressure, the temperature, and the flow velocity as the relevant ones. As a consequence, in this representation there are seven independent scalar transport coefficients: the mutual diffusion, the pressure diffusion and the thermal diffusion associated with the mass flux, the shear viscosity corresponding to the pressure tensor and the Dufour coefficient, the thermal conductivity, and the pressure energy coefficient associated with the heat flux. All these coefficients are given in terms of the coefficients of restitution as well as on the ratios of concentration, masses and particle sizes. In addition, as in the previous study for IHS,²¹ our theory takes into account the effect of temperature differences (failure of energy equipartition) on the transport coefficients, leading to additional dependencies of them on the concentration.

The plan of the paper is as follows. In Section II the Boltzmann equation for IMM and the macroscopic conservation laws are introduced. The model includes average collision frequencies ω_{rs} which can be freely fitted to get good agreement with IHS. Here, we fix ω_{rs} by the criterion that the cooling rates ζ_{rs} of IMM be the same as those obtained for IHS in the local equilibrium approximation. The homogenous solution of the Boltzmann equation is analyzed in Section III, where the temperature ratio and the fourth cumulant (kurtosis) of the velocity distribution functions are exactly obtained. Comparison with the results obtained for IHS^{22,23} shows an excellent agreement for the temperature ratio but significant discrepancies with the fourth cumulant of IHS. Section IV deals with the application of the Chapman-Enskog method to get the transport coefficients of IMM. In Section V, the dependence of some of these coefficients on the parameters of the system is illustrated and compared with known results derived for IHS.^{22,24,25,26} The comparison shows in general a qualitative good agreement, especially for the transport coefficients defining the mass flux. The paper ends in Section VI with a brief discussion on the results reported in this paper.

II. INELASTIC MAXWELL MODELS FOR A GRANULAR BINARY MIXTURE

Let us consider a binary mixture of inelastic Maxwell gases at low density. The Boltzmann equation for IMM^{3,4,10,27} can be obtained from the Boltzmann equation for IHS by replacing the rate for collisions between particles of species r and s by an average velocity-independent collision rate, which is proportional to the square root of the "granular" temperature T. This means that a random pair of colliding particles undergoes inelastic collisions with a random impact direction. With this simplification, the velocity distribution functions $f_r(\mathbf{r}, \mathbf{v}; t)$ (r = 1, 2) of each species satisfy the following set of nonlinear Boltzmann kinetic equations:

$$(\partial_t + \mathbf{v} \cdot \nabla) f_r(\mathbf{r}, \mathbf{v}; t) = \sum_s J_{rs} \left[\mathbf{v} | f_r(t), f_s(t) \right] , \qquad (1)$$

where the Boltzmann collision operator $J_{rs}\left[\mathbf{v}|f_r,f_s\right]$ is

$$J_{rs}\left[\mathbf{v}_{1}|f_{r},f_{s}\right] = \frac{\omega_{rs}(\mathbf{r},t;\alpha_{rs})}{n_{s}(\mathbf{r},t)\Omega_{d}} \int d\mathbf{v}_{2} \int d\widehat{\boldsymbol{\sigma}} \times \left[\alpha_{rs}^{-1}f_{r}(\mathbf{r},\mathbf{v}_{1}',t)f_{s}(\mathbf{r},\mathbf{v}_{2}',t) - f_{r}(\mathbf{r},\mathbf{v}_{1},t)f_{s}(\mathbf{r},\mathbf{v}_{2},t)\right]. \tag{2}$$

Here n_r is the number density of species r, $\omega_{rs} \neq \omega_{sr}$ is an effective collision frequency (to be chosen later) for collisions of type r-s, $\Omega_d = 2\pi^{d/2}/\Gamma(d/2)$ is the total solid angle in d dimensions, and $\alpha_{rs} = \alpha_{sr} \leq 1$ refers to the constant coefficient of restitution for collisions between particles of species r with s. In addition, the primes on the velocities denote the initial values $\{\mathbf{v}_1', \mathbf{v}_2'\}$ that lead to $\{\mathbf{v}_1, \mathbf{v}_2\}$ following a binary collision:

$$\mathbf{v}_{1}' = \mathbf{v}_{1} - \mu_{sr} \left(1 + \alpha_{rs}^{-1} \right) \left(\widehat{\boldsymbol{\sigma}} \cdot \mathbf{g}_{12} \right) \widehat{\boldsymbol{\sigma}}, \quad \mathbf{v}_{2}' = \mathbf{v}_{2} + \mu_{rs} \left(1 + \alpha_{rs}^{-1} \right) \left(\widehat{\boldsymbol{\sigma}} \cdot \mathbf{g}_{12} \right) \widehat{\boldsymbol{\sigma}},$$
(3)

where $\mathbf{g}_{12} = \mathbf{v}_1 - \mathbf{v}_2$ is the relative velocity of the colliding pair, $\hat{\boldsymbol{\sigma}}$ is a unit vector directed along the centers of the two colliding spheres, and $\mu_{rs} = m_r/(m_r + m_s)$. The collision frequencies ω_{rs} can be seen as free parameters in the model. Its dependence on the restitution coefficients α_{rs} can be chosen to optimize the agreement with the results

obtained from the Boltzmann equation for IHS. Of course, the choice is not unique and may depend on the property of interest.

There is another more refined version of the inelastic Maxwell model^{1,2,28} where the collision rate has the same dependence on the scalar product $(\hat{\boldsymbol{\sigma}} \cdot \hat{\mathbf{g}}_{12})$ as in the case of hard spheres. However, both versions of IMM lead to similar results in problems as delicate as the high energy tails.⁴ Therefore, for the sake of simplicity, here we will consider the version given by Eqs. (2) and (3).

The relevant hydrodynamic fields in a binary mixture are the number densities n_r , the flow velocity \mathbf{u} , and the granular temperature T. They are defined in terms of the distribution f_r as

$$n_r = \int d\mathbf{v} f_r(\mathbf{v}),\tag{4}$$

$$\rho \mathbf{u} = \sum_{r} \rho_r \mathbf{u}_r = \sum_{r} \int d\mathbf{v} m_r \mathbf{v} f_r(\mathbf{v}), \tag{5}$$

$$nT = p = \sum_{r} n_r T_r = \sum_{r} \frac{m_r}{d} \int d\mathbf{v} V^2 f_r(\mathbf{v}), \tag{6}$$

where $\rho_r = m_r n_r$ is the mass density of species r, $n = n_1 + n_2$ is the total number density, $\rho = \rho_1 + \rho_2$ is the total mass density, $\mathbf{V} = \mathbf{v} - \mathbf{u}$ is the peculiar velocity, and p is the hydrostatic pressure. Furthermore, the third equality of Eq. (6) defines the kinetic temperatures T_r of each species, which measure their mean kinetic energies.

The collision operators conserve the particle number of each species and the total momentum, but the total energy is not conserved:

$$\int d\mathbf{v} J_{rs}[\mathbf{v}|f_r, f_s] = 0, \tag{7}$$

$$\sum_{r,s} \int d\mathbf{v} m_r \mathbf{v} J_{rs}[\mathbf{v}|f_r, f_s] = 0, \tag{8}$$

$$\sum_{r,s} \int d\mathbf{v} \frac{1}{2} m_r V^2 J_{rs}[\mathbf{v}|f_r, f_s] = -\frac{d}{2} nT\zeta , \qquad (9)$$

where ζ is identified as the "cooling rate" due to inelastic collisions among all species. At a kinetic level, it is also convenient to introduce the "cooling rates" ζ_r for the partial temperatures T_r . They are defined as

$$\zeta_r = \sum_s \zeta_{rs} = -\sum_s \frac{1}{dn_r T_r} \int d\mathbf{v} m_r V^2 J_{rs}[\mathbf{v}|f_r, f_s], \tag{10}$$

where the second equality defines the quantities ζ_{rs} . The total cooling rate ζ can be written in terms of the partial cooling rates ζ_r as

$$\zeta = T^{-1} \sum_{r} x_r T_r \zeta_r,\tag{11}$$

where $x_r = n_r/n$ is the mole fraction of species r.

From Eqs. (4) to (9), the macroscopic balance equations for the binary mixture can be obtained. They are given by

$$D_t n_r + n_r \nabla \cdot \mathbf{u} + \frac{\nabla \cdot \mathbf{j}_r}{m_r} = 0 , \qquad (12)$$

$$D_t \mathbf{u} + \rho^{-1} \nabla \cdot \mathsf{P} = 0 \;, \tag{13}$$

$$D_t T - \frac{T}{n} \sum_r \frac{\nabla \cdot \mathbf{j}_r}{m_r} + \frac{2}{dn} \left(\nabla \cdot \mathbf{q} + \mathsf{P} : \nabla \mathbf{u} \right) = -\zeta T \ . \tag{14}$$

In the above equations, $D_t = \partial_t + \mathbf{u} \cdot \nabla$ is the material derivative,

$$\mathbf{j}_r = m_r \int d\mathbf{v} \, \mathbf{V} \, f_r(\mathbf{v}) \tag{15}$$

is the mass flux for species r relative to the local flow,

$$P = \sum_{r} \int d\mathbf{v} \, m_r \mathbf{V} \mathbf{V} \, f_r(\mathbf{v}) \tag{16}$$

is the total pressure tensor, and

$$\mathbf{q} = \sum_{r} \int d\mathbf{v} \, \frac{1}{2} m_r V^2 \mathbf{V} \, f_r(\mathbf{v}) \tag{17}$$

is the total heat flux. The balance equations (12)–(14) apply regardless of the details of the model for inelastic collisions considered. However, the influence of the collision model appears through the dependence of the cooling rate and the hydrodynamic fluxes on the coefficients of restitution.

As happens for elastic collisions,²⁹ the main advantage of using IMM is that a velocity moment of order k of the Boltzmann collision operator only involves moments of order less than or equal to k.²⁸ This allows one to determine the Boltzmann collisional moments without the explicit knowledge of the velocity distribution function. The first few moments of the Boltzmann collision operator $J_{rs}[f_r, f_s]$ have been explicitly evaluated in Appendix A. In particular, according to Eq. (10), the second moment of $J_{rs}[f_r, f_s]$ allows one to get a relationship between the collision frequencies ω_{rs} and the cooling rates ζ_{rs} . From Eq. (A2), one easily gets

$$\zeta_{rs} = \frac{2\omega_{rs}}{d}\mu_{sr}(1+\alpha_{rs})\left[1 - \frac{\mu_{sr}}{2}(1+\alpha_{rs})\frac{\theta_r + \theta_s}{\theta_s} + \frac{\mu_{sr}(1+\alpha_{rs}) - 1}{d\rho_s p_r}\mathbf{j}_r \cdot \mathbf{j}_s\right],\tag{18}$$

where

$$\theta_r = \frac{m_r}{\gamma_r} \sum_s m_s^{-1},\tag{19}$$

 $p_r = n_r T_r$ is the partial pressure of species r and $\gamma_r \equiv T_r/T$.

In order to get explicit results, one still needs to fix the parameters ω_{rs} . The most natural choice to optimize the agreement with the IHS results is to adjust the cooling rates ζ_{rs} for IMM, Eq. (18), to be the same as the ones found for IHS.²² Although the cooling rates are not exactly known for IHS, a good estimate of them can be obtained by considering the local equilibrium approximation for the velocity distribution functions f_r , i.e.,

$$f_r(\mathbf{V}) \to n_r \left(\frac{m_r}{2\pi T_r}\right)^{d/2} \exp\left(-\frac{m_r V^2}{2T_r}\right).$$
 (20)

In this approximation, one has 22

$$\zeta_{rs}^{\text{IHS}} \to \frac{2\Omega_d}{\sqrt{\pi}d} n_s \mu_{sr} \sigma_{rs}^{d-1} v_0 \left(\frac{\theta_r + \theta_s}{\theta_r \theta_s}\right)^{1/2} (1 + \alpha_{rs}) \left[1 - \frac{\mu_{sr}}{2} (1 + \alpha_{rs}) \frac{\theta_r + \theta_s}{\theta_s}\right], \tag{21}$$

where $v_0(t) = \sqrt{2T(m_1 + m_2)/m_1m_2}$ is a thermal velocity defined in terms of the temperature T(t) of the mixture. Thus, according to Eq. (18), the collision frequencies ω_{rs} are given by

$$\omega_{rs} = 4x_s \left(\frac{\sigma_{rs}}{\sigma_{12}}\right)^{d-1} \left(\frac{\theta_r + \theta_s}{\theta_r \theta_s}\right)^{1/2} \nu_0, \tag{22}$$

where ν_0 is an effective collision frequency given by

$$\nu_0 = \frac{\Omega_d}{4\sqrt{\pi}} n \sigma_{12}^{d-1} v_0. \tag{23}$$

Upon deriving (22) use has been made of the fact that the mass flux \mathbf{j}_r vanishes in the local equilibrium approximation (20). In the remainder of this paper, we will take the choice (22) for ω_{rs} .

III. HOMOGENEOUS COOLING STATE

As a previous step to determine the Navier-Stokes transport coefficients from the Chapman-Enskog method, ¹⁷ one needs to analyze the *homogeneous* solution of the Boltzmann equation (1). In this case (spatially isotropic homogeneous states), the Boltzmann equation (1) becomes

$$\partial_t f_r(v;t) = \sum_s J_{rs}[v|f_r, f_s]. \tag{24}$$

From Eq. (24), one has

$$\partial_t T = -\zeta T, \quad \partial_t T_r = -\zeta_r T_r.$$
 (25)

The time evolution of the temperature ratio $\gamma \equiv T_1(t)/T_2(t)$ follows from the second equality of Eq. (25):

$$\partial_t \ln \gamma = \zeta_2 - \zeta_1. \tag{26}$$

In addition, since the mass flux vanishes in the homogeneous state, Eq. (18) gives the relation

$$\zeta_r = \sum_s \zeta_{rs} = \sum_s \frac{2\omega_{rs}}{d} \mu_{sr} (1 + \alpha_{rs}) \left[1 - \frac{\mu_{sr}}{2} (1 + \alpha_{rs}) \frac{\theta_r + \theta_s}{\theta_s} \right], \tag{27}$$

where ω_{rs} is given by Eq. (22).

The so-called homogeneous cooling state (HCS) qualifies as a normal solution for which all the time dependence of $f_r(v;t)$ is through the global temperature T(t). Consequently, it follows from dimensional analysis that $f_r(v;t)$ has the scaling form

$$f_r(v,t) = n_r v_0^{-d}(t) \Phi_r(v/v_0(t)), \tag{28}$$

where v_0 is the thermal velocity previously introduced. The fact that the time dependence of $f_r(v;t)$ only occurs through the temperature T(t) (which is the relevant one at a hydrodynamic level) implies that the three temperatures $T_1(t)$, $T_2(t)$ and T(t) are proportional to each other and their ratios are all constant. One possibility is that all three temperatures are equal, as in the case of elastic collisions. However, as we will see later, the partial temperatures are different. Since the temperature ratio must be independent of time, Eq. (26) leads to the equality of the cooling rates:

$$\zeta_1(t) = \zeta_2(t) = \zeta(t). \tag{29}$$

When the expression (27) is substituted into (29), one gets a closed nonlinear equation for γ whose numerical solution gives the dependence of the temperature ratio on the parameters of the problem. Except for mechanically equivalent particles, our results show that although both species have a common cooling rate, their partial temperatures are clearly different. This implies a breakdown of the energy equipartition. The violation of energy equipartition in multicomponent granular systems^{22,27,30,31,32,33} has also been confirmed in computer simulations^{23,34,35,36} and even observed in real experiments in two³⁷ and three³⁸ dimensions. It must be remarked that the fact that $T_1(t) \neq T_2(t)$ does not mean that there are additional hydrodynamic degrees of freedom since the partial temperatures T_r can be expressed in terms of the granular temperature T as

$$T_1(t) = \frac{\gamma}{1 + x_1(\gamma - 1)} T(t), \quad T_2(t) = \frac{1}{1 + x_1(\gamma - 1)} T(t). \tag{30}$$

The problem is therefore to solve the Boltzmann equation for a distribution of the form (28) subject to the selfconsistency constraint (29). In terms of the reduced velocity $v^* = v/v_0$, the Boltzmann equation (24) for the reduced distribution Φ_r defined in Eq. (28) becomes

$$\frac{1}{2}\zeta^* \frac{\partial}{\partial \mathbf{v}^*} \cdot (\mathbf{v}^* \Phi_r) = \sum_s J_{rs}^* [v^* | \Phi_r, \Phi_s], \tag{31}$$

with $\zeta^* = \zeta/\nu_0$. In addition,

$$J_{rs}^{*}[\Phi_{r}, \Phi_{s}] = \frac{\omega_{rs}^{*}}{\Omega_{d}} \int d\mathbf{v}_{2}^{*} \int d\widehat{\boldsymbol{\sigma}} \left[\alpha_{rs}^{-1} \Phi_{r}(v_{1}^{\prime *}) \Phi_{s}(v_{2}^{\prime *}) - \Phi_{r}(v_{1}^{*}) \Phi_{s}(v_{2}^{*}) \right], \tag{32}$$

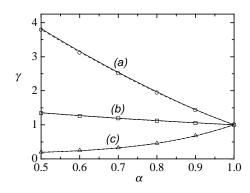


FIG. 1: Plot of the temperature ratio $\gamma = T_1/T_2$ versus the coefficient of restitution α for d=3, $x_1=\frac{2}{3}$, $\sigma_1/\sigma_2=1$ and three different values of the mass ratio m_1/m_2 : (a) $m_1/m_2=10$ (circles), (b) $m_1/m_2=2$ (squares), and (c) $m_1/m_2=0.1$ (triangles). The solid lines are the results derived here for IMM, the dashed lines correspond to the results obtained for IHS from the first Sonine approximation, 22 and the symbols refer to Monte Carlo simulations for IHS.

where $\omega_r^* = \omega_r/\nu_0$. Upon writing Eq. (31), we have accounted for the time dependence of f_r , which implies that

$$\partial_t f_r = -\zeta T \partial_T f_r = \frac{1}{2} \zeta \frac{\partial}{\partial \mathbf{v}} \cdot (\mathbf{v} f_r). \tag{33}$$

Although the exact form of the distribution Φ_r is not known, an *indirect* information on the behavior of Φ_r is given through its velocity moments. In particular, the deviation of Φ_r with respect to its Maxwellian form $\Phi_{r,M}$ can be characterized through the fourth cumulant

$$c_r = 2\left[\frac{4}{d(d+2)}\theta_r^2 \langle v^{*4} \rangle_r - 1\right],\tag{34}$$

where

$$\langle v^{*4} \rangle_r = \int d\mathbf{v}^* v^{*4} \Phi_r(v^*), \tag{35}$$

and

$$\Phi_{r,M}(v^*) = \pi^{-d/2} \theta_r^{d/2} e^{-\theta_r v^{*2}}.$$
(36)

To get the fourth velocity moment, we multiply both sides of the Boltzmann equation (31) by v^{*4} and integrate over the velocity. The result is

$$-2\zeta^*\langle v^{*4}\rangle_r = \sum_s \int d\mathbf{v}^* v^{*4} J_{rs}^* [v^*|\Phi_r, \Phi_s]. \tag{37}$$

The collisional moment appearing on the right-hand side of (37) is evaluated in Appendix A with the result

$$\int d\mathbf{v}^* v^{*4} J_{rs}^* [\Phi_r, \Phi_s] = \frac{\mu_{sr} (1 + \alpha_{rs})}{d(d+2)} \omega_{rs}^* \left\{ 3\mu_{sr}^3 (1 + \alpha_{rs})^3 \langle v^{*4} \rangle_s \right. \\
+ \left[2d + 3\mu_{sr}^2 (1 + \alpha_{rs})^2 - 6\mu_{sr} (1 + \alpha_{rs}) + 4 \right] \left[\mu_{sr} (1 + \alpha_{rs}) - 2 \right] \langle v^{*4} \rangle_r \\
+ \frac{d(d+2)}{4} \mu_{sr} \theta_r^{-1} \theta_s^{-1} (1 + \alpha_{rs}) \left[2d + 4 - 12\mu_{sr} (1 + \alpha_{rs}) + 6\mu_{sr}^2 (1 + \alpha_{rs})^2 \right] \right\}.$$
(38)

Substitution of Eq. (38) into Eq. (37) leads to a coupled set of linear equations for $\langle v^{*4} \rangle_1$ and $\langle v^{*4} \rangle_2$ (or equivalently, for c_1 and c_2). The solution of this set gives c_1 and c_2 in terms of the parameter space of the problem. In the one-dimensional case (d=1), our results reduce to the ones previously obtained by Marconi and Puglisi³² from the so-called Maxwell scalar model (i.e., by taking $\omega_{rs} \propto n_s$). Moreover, for mechanically equivalent particles ($\sigma_1 = \sigma_2$, $m_1 = m_2$, $\alpha_{11} = \alpha_{22} = \alpha_{12} = \alpha$), the results obtained by Santos¹⁶ for the single gas case are recovered, namely, $\gamma = 1$ and

$$c_1 = c_2 = \frac{12(1-\alpha)^2}{4d - 7 + 3\alpha(2-\alpha)}. (39)$$

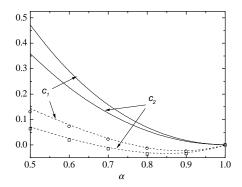


FIG. 2: Plot of the coefficients c_r versus the coefficient of restitution α for d=3, $x_1=\frac{1}{2}$, $\sigma_1/\sigma_2=1$ and $m_1/m_2=2$. The solid lines are the results derived here for IMM, the dashed lines correspond to the results obtained for IHS from the first Sonine approximation, c_1 and the symbols refer to Monte Carlo simulations for IHS. The circles correspond to c_1 while the squares correspond to c_2 .

A full presentation of the results is difficult due to the many parameters involved in the problem: α_{11} , α_{12} , α_{22} , m_1/m_2 , x_1 , and σ_1/σ_2 . For the sake of concreteness, henceforth we will consider the case $\alpha_{11}=\alpha_{22}=\alpha_{12}\equiv\alpha$. In Fig. 1 we show the dependence of γ on α in the three-dimensional case for $x_1=\frac{2}{3}$, $\sigma_1/\sigma_2=1$ and three different values of the mass ratio m_1/m_2 . We include the analytical results obtained for IMM and IHS²² as well as the results (symbols) obtained²³ by numerically solving the Boltzmann equation by means of the direct simulation Monte Carlo (DSMC) method.³⁹ It is apparent that the analytical results for IMM and IHS are practically indistinguishable over the range of values of α considered and that the agreement of both approaches with simulation is excellent. We also observe that the extent of the equipartition violation is greater when the mass disparity is large. In addition, the temperature of the excess species is larger (smaller) than that of the defect species when the excess species is heavier (lighter) than the defect species. The dependence of the coefficients c_1 and c_2 on the coefficient of restitution α is plotted in Fig. 1 in the three-dimensional case for $x_1 = \frac{1}{2}$, $\sigma_1/\sigma_2 = 1$ and $m_1/m_2 = 2$. It can be observed that the HCS of IMM deviates from the Gaussian distribution (which corresponds to $c_1 = c_2 = 0$) much more than the HCS of IHS. This is consistent with the fact that the former models have a stronger overpopulated high energy tail^{4,10,32} than the latter.⁴⁰ For both interaction models, the deviation of Φ_r from its Gaussian form is more significant for the heavy species. We also see that the value of the kurtosis c_r predicted by the IMM exhibits quantitative discrepancies with the one found for IHS, especially for strong dissipation.

IV. CHAPMAN-ENSKOG SOLUTION OF THE BOLTZMANN EQUATION FOR IMM

In this Section, the Chapman-Enskog method¹⁷ generalized to inelastic collisions will be applied to the set of Boltzmann equations (1) for IMM to get explicit expressions for the Navier-Stokes transport coefficients as functions of the coefficients of restitution and the parameters of the mixture (masses, composition, and sizes).

The balance equations (12)–(14) become a closed set of hydrodynamic equations for the fields n_r , \mathbf{u} , and T once the fluxes (15)–(17) and the cooling rate ζ are obtained in terms of the hydrodynamic fields and their gradients. As noted in Sec. I, while the pressure tensor has the same form as for a one-component system, there is greater freedom in representing the heat and mass fluxes. Here, as done in the IHS case,²¹ we take the gradients of the mole fraction $x_1 = n_1/n$, the pressure p, the temperature T, and the flow velocity \mathbf{u} as the relevant ones. Thus, in this representation, the phenomenological constitutive relations for the fluxes in the low-density regime have the forms²⁰

$$\mathbf{j}_1 = -\frac{m_1 m_2 n}{\rho} D \nabla x_1 - \frac{\rho}{p} D_p \nabla p - \frac{\rho}{T} D' \nabla T, \quad \mathbf{j}_2 = -\mathbf{j}_1, \tag{40}$$

$$\mathbf{q} = -T^2 D'' \nabla x_1 - L \nabla p - \lambda \nabla T, \tag{41}$$

$$P_{ij} = p\delta_{ij} - \eta \left(\nabla_j u_i + \nabla_i u_j - \frac{2}{d} \delta_{ij} \nabla \cdot \mathbf{u} \right). \tag{42}$$

The transport coefficients in these equations are the diffusion coefficient D, the thermal diffusion coefficient D', the pressure diffusion coefficient D_p , the Dufour coefficient D'', the thermal conductivity λ , the pressure energy coefficient L, and the shear viscosity η .

The Chapman-Enskog method assumes the existence of a normal solution in which all space and time dependence of the distribution function occurs through a functional dependence on the hydrodynamic fields

$$f_r(\mathbf{r}, \mathbf{v}, t) = f_r[\mathbf{v}|x_1(t), p(t), T(t), \mathbf{u}(t)]. \tag{43}$$

This functional dependence can be made local in space and time by means of an expansion in gradients of the fields. Thus, we write f_r as a series expansion in a formal parameter ϵ measuring the nonuniformity of the system,

$$f_r = f_r^{(0)} + \epsilon f_r^{(1)} + \epsilon^2 f_r^{(2)} + \cdots,$$
 (44)

where each factor of ϵ means an implicit gradient of a hydrodynamic field. The local reference state $f_r^{(0)}$ is chosen to give the same first moments as the exact distribution f_r , or equivalently, the remainder of the expansion must obey the orthogonality conditions

$$\int d\mathbf{v} \left[f_r(\mathbf{v}) - f_r^{(0)}(\mathbf{v}) \right] = 0, \tag{45}$$

$$\sum_{r} \int d\mathbf{v} m_r \mathbf{v} \left[f_r(\mathbf{v}) - f_r^{(0)}(\mathbf{v}) \right] = 0, \tag{46}$$

$$\sum \int d\mathbf{v} \frac{m_r}{2} v^2 \left[f_r(\mathbf{v}) - f_r^{(0)}(\mathbf{v}) \right] = 0.$$

$$(47)$$

Use of the expansion (44) in the definitions of the fluxes (15)-(17) and the cooling rate (10) gives the corresponding expansion for these quantities. The time derivatives of the fields are also expanded as $\partial_t = \partial_t^{(0)} + \epsilon \partial_t^{(1)} + \cdots$. The coefficients of the time derivative expansion are identified from the balance equations (12)-(14) after expanding the fluxes and the cooling rate ζ . In particular, the macroscopic balance equations to zeroth order become

$$\partial_t^{(0)} x_r = 0, \quad \partial_t^{(0)} \mathbf{u} = \mathbf{0}, \quad T^{-1} \partial_t^{(0)} T = p^{-1} \partial_t^{(0)} p = -\zeta^{(0)}.$$
 (48)

Here, we have taken into account that in the Boltzmann equation (1) the effective collision frequency $\omega_{rs} \propto n_s T^{1/2} \propto$ $x_s p T^{-1/2}$ is assumed to be a functional of f_r and f_s only through the mole fraction x_s , the pressure p, and the temperature T. As a consequence, $\omega_{rs}^{(0)} = \omega_{rs}$, and $\omega_{rs}^{(1)} = \omega_{rs}^{(2)} = \cdots = 0$. In the zeroth order, $f_r^{(0)}$ obeys the kinetic equation

$$\frac{1}{2}\zeta^{(0)}\frac{\partial}{\partial \mathbf{V}}\cdot\left(\mathbf{V}f_r^{(0)}\right) = \sum_s J_{rs}[f_r^{(0)}, f_s^{(0)}],\tag{49}$$

where use has been made of the relation (33) with $\zeta^{(0)} = \zeta_r^{(0)}$ given by Eq. (27). The distribution $f_r^{(0)}$ is given by the scaling form (28) except that $n_r \to n_r(\mathbf{r}, t)$ and $T \to T(\mathbf{r}, t)$ are local quantities and $\mathbf{v} \to \mathbf{V} = \mathbf{v} - \mathbf{u}(\mathbf{r}, t)$. Since $f_r^{(0)}$ is isotropic, it follows that

$$\mathbf{j}_{1}^{(0)} = \mathbf{0}, \quad \mathbf{q}^{(0)} = \mathbf{0}, \quad P_{ij}^{(0)} = p\delta_{ij},$$
 (50)

where p = nT is the hydrostatic pressure.

In the first order, the distribution function $f_r^{(1)}$ verifies the kinetic equation

$$\left(\partial_t^{(0)} + \mathcal{L}_r\right) f_r^{(1)} + \mathcal{M}_r f_s^{(1)} = -\left(D_t^{(1)} + \mathbf{V} \cdot \nabla\right) f_r^{(0)},\tag{51}$$

where it is understood that $r \neq s$. Here, $D_t^{(1)} = \partial_t^{(1)} + \mathbf{u} \cdot \nabla$ and we have introduced the linearized collision operators

$$\mathcal{L}_r f_r^{(1)} = -\left(J_{rr}[f_r^{(0)}, f_r^{(1)}] + J_{rr}[f_r^{(1)}, f_r^{(0)}] + J_{rs}[f_r^{(1)}, f_s^{(0)}]\right),\tag{52}$$

$$\mathcal{M}_r f_s^{(1)} = -J_{rs}[f_r^{(0)}, f_s^{(1)}]. \tag{53}$$

The action of the material time derivatives $D_t^{(1)}$ on the hydrodynamic fields is

$$D_t^{(1)} x_1 = 0, \quad \frac{d}{d+2} D_t^{(1)} \ln p = \frac{d}{2} D_t^{(1)} \ln T = -\nabla \cdot \mathbf{u}, \quad D_t^{(1)} \mathbf{u} = -\rho^{-1} \nabla p.$$
 (54)

In these equations use has been made of the results (50) and the identity $\zeta^{(1)} = 0$. The last equality easily follows from Eq. (18). The right-hand side of Eq. (51) can be evaluated by using Eqs. (54) and so the equation for $f_r^{(1)}$ can be written as

$$\left(\partial_t^{(0)} + \mathcal{L}_r\right) f_r^{(1)} + \mathcal{M}_r f_s^{(1)} = \mathbf{A}_r \cdot \nabla x_1 + \mathbf{B}_r \cdot \nabla p + \mathbf{C}_r \cdot \nabla T + D_{r,ij} \nabla_i u_j,$$
 (55)

where

$$\mathbf{A}_r(\mathbf{V}) = -\left(\frac{\partial}{\partial x_1} f_r^{(0)}\right)_{p,T} \mathbf{V},\tag{56}$$

$$\mathbf{B}_r(\mathbf{V}) = -\frac{1}{p} \left[f_r^{(0)} \mathbf{V} + \frac{p}{\rho} \left(\frac{\partial}{\partial \mathbf{V}} f_r^{(0)} \right) \right], \tag{57}$$

$$\mathbf{C}_r(\mathbf{V}) = \frac{1}{T} \left[f_r^{(0)} + \frac{1}{2} \frac{\partial}{\partial \mathbf{V}} \cdot \left(\mathbf{V} f_r^{(0)} \right) \right] \mathbf{V}, \tag{58}$$

$$D_{r,ij}(\mathbf{V}) = \frac{\partial}{\partial V_i} \left(V_i f_r^{(0)} \right) - \frac{1}{d} \delta_{ij} \frac{\partial}{\partial \mathbf{V}} \cdot \left(\mathbf{V} f_r^{(0)} \right). \tag{59}$$

It is worth noting that Eqs. (55)–(59) have the same structure as that of the Boltzmann equation for IHS.²¹ The only difference between both models lies in the explicit form of the linearized operators \mathcal{L}_r and \mathcal{M}_r .

Now we are in conditions to get the expressions for the mass flux, the pressure tensor, and the heat flux in the first order of gradients. These expressions allows one to identify the relevant transport coefficients of the mixture through Eqs. (40)–(42).

V. NAVIER-STOKES TRANSPORT COEFFICIENTS

This Section is devoted to the determination of the Navier-Stokes transport coefficients associated with the irreversible fluxes. We only display here the final expressions for the transport coefficients with technical details given in Appendix B.

To first order in the hydrodynamic gradients, the mass flux has the form given by Eq. (40). The transport coefficients D, D_v , and D' are given by

$$D = \frac{\rho}{m_1 m_2 n} \left(\nu - \frac{1}{2} \zeta^{(0)} \right)^{-1} \left[p \left(\frac{\partial}{\partial x_1} x_1 \gamma_1 \right)_{p,T} + \rho \left(\frac{\partial \zeta^{(0)}}{\partial x_1} \right)_{p,T} (D_p + D') \right], \tag{60}$$

$$D_p = \frac{n_1 T_1}{\rho} \left(1 - \frac{m_1 n T}{\rho T_1} \right) \left(\nu - \frac{3}{2} \zeta^{(0)} + \frac{\zeta^{(0)2}}{2\nu} \right)^{-1}, \tag{61}$$

$$D' = -\frac{\zeta^{(0)}}{2\nu} D_p,\tag{62}$$

where

$$\nu = \frac{\rho \omega_{12}}{d\rho_2} \mu_{21} (1 + \alpha_{12}) = \frac{4}{d} \frac{\rho}{n(m_1 + m_2)} \left(\frac{\theta_1 + \theta_2}{\theta_1 \theta_2}\right)^{1/2} \nu_0 (1 + \alpha_{12}). \tag{63}$$

Since $\mathbf{j}_1 = -\mathbf{j}_2$ and $\nabla x_1 = -\nabla x_2$, D should be symmetric while D_p and D' should be antisymmetric with respect to the exchange $1 \leftrightarrow 2$. This can be easily verified by noting that $n_1T_1 + n_2T_2 = nT$. For elastic collisions, $\zeta^{(0)} = 0$, $T_1 = T_2 = T$, and so Eqs. (60)–(62) become

$$D = \frac{d}{8} \frac{m_1 + m_2}{m_1 m_2} \frac{p}{\nu_0},\tag{64}$$

$$D_p = \frac{d}{8}(m_2^2 - m_1^2) \frac{n_1 n_2 p}{\rho^3 \nu_0}, \quad D' = 0, \tag{65}$$

where use has been made again of Eq. (22). In the case of mechanically equivalent particles, $\gamma = 1$, $D_p = D' = 0$, so that Eq. (60) gives the expression of the self-diffusion coefficient

$$D = \frac{p}{m} \left(\nu - \frac{1}{2} \zeta^{(0)} \right)^{-1}. \tag{66}$$

The pressure tensor has the form (42) with the shear viscosity coefficient η given by

$$\eta = \eta_1 + \eta_2. \tag{67}$$

The expression of the partial contributions η_r is

$$\eta_1 = 2 \frac{p_1(2\tau_{22} - \zeta^{(0)}) - 2p_2\tau_{12}}{\zeta^{(0)2} - 2\zeta^{(0)}(\tau_{11} + \tau_{22}) + 4(\tau_{11}\tau_{22} - \tau_{12}\tau_{21})},\tag{68}$$

where the quantities τ_{11} and τ_{12} are defined by Eqs. (B12) and (B13), respectively. A similar expression can be obtained for η_2 by just making the changes $1 \leftrightarrow 2$. For mechanically equivalent particles, Eq. (68) yields $\eta_1/x_1 = \eta_2/x_2 = \eta$, where

$$\eta = \frac{p}{\nu_{\eta} - \frac{1}{2}\zeta^{(0)}}, \quad \nu_{\eta} = \frac{(1+\alpha)(d+1-\alpha)}{d(d+2)}\omega, \tag{69}$$

and $\omega = \omega_{rs}/x_s$. The expression (69) coincides with the one previously derived in the single gas case.¹⁶ The case of the heat flux is more involved. Its form is given by Eq. (41) where the coefficients D'', L and λ are

$$D'' = D_1'' + D_2'', \quad L = L_1 + L_2, \quad \lambda = \lambda_1 + \lambda_2.$$
 (70)

By using matrix notation, the coupled set of six equations for the unknowns

$$\{D_1'', D_2'', L_1, L_2, \lambda_1, \lambda_2\} \tag{71}$$

can be written as

$$\Lambda_{\sigma\sigma'}X_{\sigma'} = Y_{\sigma}.\tag{72}$$

Here, $X_{\sigma'}$ is the column matrix defined by the set (71) and $\Lambda_{\sigma\sigma'}$ is the square matrix

$$\Lambda = \begin{pmatrix}
T^{2}(\frac{3}{2}\zeta^{(0)} - \beta_{11}) & -T^{2}\beta_{12} & p\left(\frac{\partial\zeta^{(0)}}{\partial x_{1}}\right)_{p,T} & 0 & T\left(\frac{\partial\zeta^{(0)}}{\partial x_{1}}\right)_{p,T} & 0 \\
-T^{2}\beta_{21} & T^{2}(\frac{3}{2}\zeta^{(0)} - \beta_{22}) & 0 & p\left(\frac{\partial\zeta^{(0)}}{\partial x_{1}}\right)_{p,T} & 0 & T\left(\frac{\partial\zeta^{(0)}}{\partial x_{1}}\right)_{p,T} \\
0 & 0 & \frac{5}{2}\zeta^{(0)} - \beta_{11} & -\beta_{12} & T\zeta^{(0)}/p & 0 \\
0 & 0 & -\beta_{21} & \frac{5}{2}\zeta^{(0)} - \beta_{22} & 0 & T\zeta^{(0)}/p \\
0 & 0 & -p\zeta^{(0)}/2T & 0 & \zeta^{(0)} - \beta_{11} & -\beta_{12} \\
0 & 0 & 0 & -p\zeta^{(0)}/2T & -\beta_{21} & \zeta^{(0)} - \beta_{22}
\end{pmatrix} .$$
(73)

The column matrix \mathbf{Y} is

$$\mathbf{Y} = \begin{pmatrix} Y_1 \\ Y_2 \\ Y_3 \\ Y_4 \\ Y_5 \\ Y_6 \end{pmatrix}, \tag{74}$$

where

$$Y_{1} = \frac{m_{1}m_{2}n}{\rho} A_{12}D - \frac{d+2}{2} \frac{nT^{2}}{m_{1}} \frac{\partial}{\partial x_{1}} \left[\left(1 + \frac{c_{1}}{2} \right) x_{1} \gamma_{1}^{2} \right], \tag{75}$$

$$Y_2 = -\frac{m_1 m_2 n}{\rho} A_{21} D - \frac{d+2}{2} \frac{nT^2}{m_2} \frac{\partial}{\partial x_1} \left[\left(1 + \frac{c_2}{2} \right) x_2 \gamma_2^2 \right], \tag{76}$$

$$Y_3 = \frac{\rho}{p} A_{12} D_p - \frac{d+2}{2} \frac{n_1 T_1^2}{m_1 p} \left(1 - \frac{m_1 p}{\rho T_1} + \frac{c_1}{2} \right), \tag{77}$$

$$Y_4 = -\frac{\rho}{p} A_{21} D_p - \frac{d+2}{2} \frac{n_2 T_2^2}{m_2 p} \left(1 - \frac{m_2 p}{\rho T_2} + \frac{c_2}{2} \right), \tag{78}$$

$$Y_5 = \frac{\rho}{T} A_{12} D' - \frac{d+2}{2} \frac{n_1 T_1^2}{m_1 T} \left(1 + \frac{c_1}{2} \right), \tag{79}$$

$$Y_6 = -\frac{\rho}{T} A_{21} D' - \frac{d+2}{2} \frac{n_2 T_2^2}{m_2 T} \left(1 + \frac{c_2}{2} \right). \tag{80}$$

The expressions of the quantities β_{rs} and A_{rs} are given in Appendix B.

The solution to Eq. (72) is

$$X_{\sigma} = \left(\Lambda^{-1}\right)_{\sigma\sigma'} Y_{\sigma'}.\tag{81}$$

This relation provides an explicit expression for the coefficients D_r'' , L_r and λ_r in terms of the coefficients of restitution and the parameters of the mixture. From these expressions one easily gets the transport coefficients D'', L, and λ from Eq. (70). As expected, Eqs. (72)–(80) show that D'' is antisymmetric with respect to the change $1 \leftrightarrow 2$, while L and λ are symmetric. This implies that in the case of mechanically equivalent particles, the Dufour coefficient D'' vanishes. Furthermore, in this limit, Eq. (81) leads to the following expression for the heat flux

$$\mathbf{q} = -\kappa \nabla T - \mu \nabla n,\tag{82}$$

where

$$\kappa = \lambda + nL = \frac{d+2}{2} \frac{p}{m} \frac{1+c}{\nu_{\kappa} - 2\zeta^{(0)}},$$
(83)

$$\mu = TL = \frac{T}{n} \frac{\kappa(\zeta^{(0)} + \frac{1}{2}c\nu_{\kappa})}{(1+c)(\nu_{\kappa} - \frac{3}{2}\zeta^{(0)})},$$
(84)

with

$$\nu_{\kappa} = \frac{4(d-1) + (8+d)(1-\alpha)}{4d + 4(1-\alpha)} \nu_{\eta}.$$
(85)

Note that upon writing Eq. (82) use has been made of the relation $\nabla p = n\nabla T + T\nabla n$. Again, Eqs. (82)–(85) coincide with results derived for a single gas. (83)–(85), it can be seen that the coefficients κ and μ diverge for d=2 and d=3 when $\alpha=\alpha_0=(4-d)/3d$ and so, both coefficients become negative for $0 \le \alpha < \alpha_0$. This unphysical behavior could be due to the failure of the hydrodynamic description for values of the coefficient of restitution smaller than α_0 or perhaps to the existence of a certain type of hydrodynamic instability. However, given that the value of α_0 is quite small ($\alpha_0=\frac{1}{3}$ at d=2 and $\alpha_0=\frac{1}{9}$ at d=3) this singular behavior could be interpreted as a hydrodynamic breakdown indeed. Elucidation of this point requires further analysis. It must be remarked that the above drawback is absent for IHS since all the transport coefficients are regular functions of α for all d.

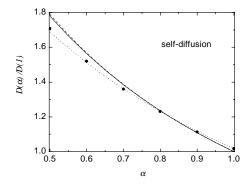


FIG. 3: Plot of the reduced self-diffusion coefficient $D(\alpha)/D(1)$ as a function of the coefficient of restitution α in the three-dimensional case for IMM (solid line) and for IHS in the first Sonine approximation (dashed line).⁴¹ and in the second Sonine approximation (dotted line).²⁶ The symbols refer to Monte Carlo simulations for IHS.^{26,41}

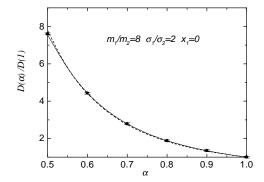


FIG. 4: Plot of the reduced diffusion coefficient $D(\alpha)/D(1)$ as a function of the coefficient of restitution α in the three-dimensional case for $\sigma_1/\sigma_2 = 2$, $x_1 = 0$ (tracer limit) and $m_1/m_2 = 8$. The solid line corresponds to the exact results obtained here for IMM while the dashed line is the result derived for IHS in the second Sonine approximation.²⁶ The symbols refer to Monte Carlo simulations for IHS.²⁶

VI. COMPARISON WITH THE TRANSPORT COEFFICIENTS FOR IHS

The expressions for the transport coefficients of IHS described by the Boltzmann equation have been obtained by Garzó and Dufty²¹ in the leading Sonine approximation for a three-dimensional system. These expressions have been then evaluated for a variety of mass and diameter ratios in the cases of the diffusion coefficient²⁶ and the shear viscosity coefficient,²⁵ showing quite a good agreement with Monte Carlo simulations. In this section, we compare the results derived here for IMM for the transport coefficients entering in the mass and momentum fluxes, namely,

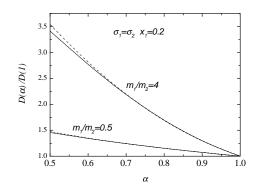


FIG. 5: Plot of the reduced diffusion coefficient $D(\alpha)/D(1)$ as a function of the coefficient of restitution α in the three-dimensional case for $\sigma_1 = \sigma_2$, $x_1 = 0.2$, and two different values of the mass ratio: $m_1/m_2 = 0.5$ and $m_1/m_2 = 4$. The solid lines correspond to the exact results obtained here for IMM while the dashed lines are the results derived for IHS in the first Sonine approximation.²¹

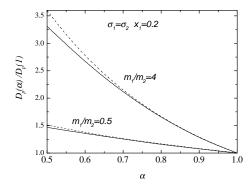


FIG. 6: Plot of the reduced pressure diffusion coefficient $D_p(\alpha)/D_p(1)$ as a function of the coefficient of restitution α in the three-dimensional case for $\sigma_1 = \sigma_2$, $x_1 = 0.2$, and two different values of the mass ratio: $m_1/m_2 = 0.5$ and $m_1/m_2 = 4$. The solid lines correspond to the exact results obtained here for IMM while the dashed lines are the results derived for IHS in the first Sonine approximation.²¹

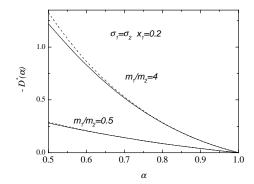


FIG. 7: Plot of the reduced coefficient $-D^*(\alpha) = -D'(\alpha)/D_p(1)$ as a function of the coefficient of restitution α in the three-dimensional case for $\sigma_1 = \sigma_2$, $x_1 = 0.2$, and two different values of the mass ratio: $m_1/m_2 = 0.5$ and $m_1/m_2 = 4$. The solid lines correspond to the exact results obtained here for IMM while the dashed lines are the results derived for IHS in the first Sonine approximation.²¹

 D, D_p, D' , and η with those obtained for IHS in the case d = 3. As in the cases studied in Section III, we consider for the sake of simplicity a common coefficient of restitution, i.e., $\alpha_{11} = \alpha_{12} = \alpha_{22} \equiv \alpha$.

Let us consider first, the diffusion coefficient D in the limit cases of self-diffusion (mechanically equivalent particles) and tracer concentration $(x_1 \to 0)$. Figure 3 shows the reduced self-diffusion coefficient $D(\alpha)/D(1)$ as a function of the coefficient of restitution α . Here, D(1) refers to the self-diffusion coefficient (66) for elastic collisions. We include the results obtained for IHS by using the first Sonine approximation (dashed line),^{24,41} the second Sonine approximation (dotted line) and by Monte Carlo simulations (symbols).²⁶ We observe that the agreement between the predictions of the first Sonine approximation for IHS and for IMM is excellent in the whole range of values of α analyzed. Moreover, both theories compare quite well with computer simulations even beyond the quasielastic limit (say for instance, $\alpha \geq 0.8$). However, as dissipation increases, the agreement between theory and simulation is improved when one considers the second Sonine approximation. For mechanically different particles, in Fig. 4 we plot $D(\alpha)/D(1)$ versus α in the tracer limit ($x_1 \to 0$) for $m_1/m_2 = 8$ and $\sigma_1/\sigma_2 = 2$ as given by the exact results for IMM, the second Sonine approximation for IHS²⁶ and by Monte Carlo simulations. We see that both theories are practically indistinguishable and present an excellent agreement with simulation data.

Beyond the above two special cases, Figs. 5–6 show the dependence of the reduced coefficients $D(\alpha)/D(1)$, $D_p(\alpha)/D_p(1)$, and $-D^*(\alpha)$ on the coefficient of restitution for $\sigma_1 = \sigma_2$, $x_1 = 0.2$, and two values of the mass ratio $(m_1/m_2 = 0.5 \text{ and } 4)$. Here, $D_p(1)$ is given by the first equality of Eq. (65) and $D^*(\alpha) = -(\zeta^{(0)}/2\nu)D_p(\alpha)/D_p(1) = -D'(\alpha)/D_p(1)$. The solid lines correspond to the IMM results while the dashed lines refer to the results obtained for IHS in the first Sonine approximation.²¹ We observe that, in general, the qualitative behavior of IHS is well captured by the IMM. At a quantitative level, for not strong dissipation (say for instance, $\alpha \geq 0.8$) the agreement between the results derived for IMM and IHS is again quite good, especially in the case of $m_1/m_2 = 0.5$. Nevertheless, the discrepancies between both interaction models increase as the coefficient of restitution decreases. For instance, at $\alpha = 0.5$, the discrepancies for $D(\alpha)/D(1)$, $D_p(\alpha)/D_p(1)$, and $-D^*(\alpha)$ are about 4%, 5%, and 8%, respectively, for $m_1/m_2 = 4$, while they are about 1%, 3%, and 3%, respectively, for $m_1/m_2 = 0.5$.

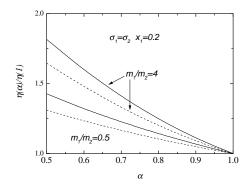


FIG. 8: Plot of the reduced shear viscosity coefficient $\eta(\alpha)/\eta(1)$ as a function of the coefficient of restitution α in the three-dimensional case for $\sigma_1 = \sigma_2$, $x_1 = 0.2$, and two different values of the mass ratio: $m_1/m_2 = 0.5$ and $m_1/m_2 = 4$. The solid lines correspond to the exact results obtained here for IMM while the dashed lines are the results derived for IHS in the first Sonine approximation.²⁵

The dependence of the reduced shear viscosity coefficient $\eta(\alpha)/\eta(1)$ on dissipation is plotted in Fig. 8 for $\sigma_1 = \sigma_2$, $x_1 = 0.2$, and for two values of the mass ratio $(m_1/m_2 = 0.5 \text{ and } 4)$. Here, $\eta(1)$ is the corresponding value of the shear viscosity coefficient for elastic collisions. Although again the IMM predictions compare qualitatively well with the ones derived for IHS, we observe that in general the discrepancies for both interaction models at the level of the shear viscosity are larger than those found for the transport coefficients of the mass flux. The discrepancies observed in Fig. 8 are similar to those found in the single gas case. ¹⁶

VII. DISCUSSION

The primary objective of this work has been to derive the hydrodynamic equations of a granular binary mixture from the Boltzmann kinetic theory for inelastic Maxwell models (IMM). In the Boltzmann equation for inelastic Maxwell models (IMM), the collision rate of inelastic hard spheres (IHS) is replaced by an effective collision rate independent of the relative velocity of the two colliding particles. As in the elastic case, 29 this property allows us to get exactly the velocity moments of the Boltzmann collision integrals without the explicit knowledge of the velocity distribution function. Here, the Chapman-Enskog method has been applied to get a normal solution of the Boltzmann equation for states near the local homogenous cooling state. The derivation of the Navier-Stokes hydrodynamic equations consists of two steps. As a first step, the reference homogenous cooling state for a mixture of inelastic Maxwell gases is analyzed to provide the proper basis for description of transport due to spatial inhomogeneities. As in the case of inelastic hard spheres (IHS), 22 our solution for the homogeneous state shows that the kinetic temperatures for each species are clearly different so that the total energy is not equally distributed between both species (breakdown of energy equipartition). In addition, we also compute the fourth cumulant of the velocity distribution functions, which is a measure of the deviation of the distributions from the Maxwellian form. Once the reference state is well characterized, as a second step we obtain exact expressions for the mass flux, the pressure tensor, and the heat flux in the first order of the hydrodynamic gradients (Navier-Stokes order). From these expressions we identify the seven relevant transport coefficients of the problem, namely the mutual diffusion D, Eq. (60), the pressure diffusion D_p , Eq. (61), the thermal diffusion D', Eq. (62), the shear viscosity η , Eqs. (67) and (68), the Dufour coefficient D'', the pressure energy coefficient L, and the thermal conductivity λ as given by Eqs. (70)–(81), respectively. These expressions are exact (within the context of IMM) and constitute the main goal of this paper. This contrasts with the previous results derived for IHS,²¹ where the transport coefficients have been approximately obtained by considering the leading terms in a Sonine polynomial expansion of the distribution function.

The purpose of our work is twofold. First, the evaluation of the transport coefficients for mixtures of IMM is worth-while studying by itself as a simple model to gain some insight into the influence of collisional cooling on the transport properties of the system. Second, the comparison between the exact results for IMM with the results obtained for IHS by using approximate analytical methods allows us to assess the degree of reliability of IMM to reproduce the relevant behavior of IHS in the context of granular mixtures. Recent results ¹³ derived for multicomponent systems in the simple shear flow problem show a good agreement between both interaction models over a wide range values of the parameter space.

To make contact with the results obtained for IHS²¹ one needs to fix the collision frequencies ω_{rs} . These quantities can be seen as free parameters of the model to be adjusted to optimize the agreement with IHS. As in the study made in Ref. 13, here we have chosen ω_{rs} to reproduce the cooling rates ζ_{rs} of IHS in the local equilibrium approximation,

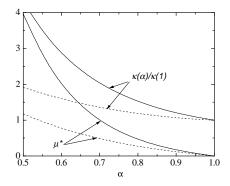


FIG. 9: Plot of the reduced coefficients $\kappa(\alpha)/\kappa(1)$ and $\mu^* = n\mu/T\kappa(1)$ as a function of the coefficient of restitution α in the three-dimensional case for a single gas. The solid lines correspond to the exact results obtained for IMM¹⁶ while the dashed lines are the results derived for IHS in the first Sonine approximation.¹⁸

Eq. (21). An exploration of the dependence of the seven transport coefficients on the full parameter space (mass ratio, diameters, concentrations, coefficients of restitution) is straightforward but perhaps beyond the scope of this presentation. Here, we have focused on the dependence of the coefficients D, D_p , D', and η on the common restitution coefficient α for different values of composition, sizes, and masses. The comparison with known results for IHS^{22,25,26} has been illustrated in Figs. 3–8. In addition, Monte Carlo simulations have been also included in some plots. The comparison shows that, in general, the IMM predictions are reasonably good for not too large dissipation (say, $\alpha \geq 0.8$), especially for the transport coefficients associated with the mass flux (first-degree velocity moment). The discrepancies between both interaction models increase in the case of the shear viscosity coefficient, which is related to a second-degree moment (pressure tensor). However, the IMM results still capture qualitatively well the dependence of η on α for IHS since the discrepancies between both models are about 4% at $\alpha = 0.8$ and about 9% at $\alpha = 0.5$. As in the monocomponent case, ¹⁶ more significant disagreement between IMM and IHS are expected when one compares higher degree moments, such as the heat flux. To show these discrepancies, in Fig. 9 we plot the reduced coefficients $\kappa(\alpha)/\kappa(1)$ and $\mu^* = n\mu/T\kappa(1)$ for d = 3 in the single gas case. Here, $\kappa(\alpha)$ is given by Eq. (83) while the coefficient $\mu(\alpha)$ is given by Eq. (84). As was emphasized in Ref. 16, the trends observed for IHS are strongly exaggerated by the IMM, where κ and μ diverge at $\alpha = \frac{1}{9}$.

A simple application of the results obtained in this paper would be the determination of the dispersion relations for the hydrodynamic equations linearized about a homogeneous state. This analysis would allow us to identify the conditions for stability as functions of the wave vector, the dissipation, and the parameters of the mixture. Another possible direction of study would be to check the validity of Onsager's reciprocal relations²⁰ between the different transport coefficients associated with the mass and heat fluxes. Since the system is not time reversal invariant, violation of Onsager's relations is expected for inelastic collisions. The goal would be to assess the influence of dissipation on such violation. We plan to work on these issues in the next future.

APPENDIX A: COLLISIONAL MOMENTS IN THE INELASTIC MAXWELL MODEL

In this Appendix we will determine the collisional integrals of $m_r \mathbf{V}$, $m_r \mathbf{V} \mathbf{V}$, and $m_r V^2 \mathbf{V}$ appearing in the evaluation of the transport coefficients. The two first integrals were already obtained by one of the authors in a previous paper¹³ on the analysis of rheological properties. Now, for the sake of completeness, we display their explicit expressions:

$$\int d\mathbf{v} m_r \mathbf{V} J_{rs}[f_r, f_s] = -\frac{w_{rs}}{\rho_s d} \mu_{sr} (1 + \alpha_{rs}) \left(\rho_s \mathbf{j}_r - \rho_r \mathbf{j}_s \right), \tag{A1}$$

$$\int d\mathbf{v} m_r \mathbf{V} \mathbf{V} J_{rs}[f_r, f_s] = -\frac{w_{rs}}{\rho_s d} \mu_{sr} (1 + \alpha_{rs}) \left\{ 2\rho_s \mathsf{P}_r - (\mathbf{j}_r \mathbf{j}_s + \mathbf{j}_s \mathbf{j}_r) \right. \\
\left. - \frac{2}{d+2} \mu_{sr} (1 + \alpha_{rs}) \left[\rho_s \mathsf{P}_r + \rho_r \mathsf{P}_s - (\mathbf{j}_r \mathbf{j}_s + \mathbf{j}_s \mathbf{j}_r) \right. \\
\left. + \left[\frac{d}{2} \left(\rho_r p_s + \rho_s p_r \right) - \mathbf{j}_r \cdot \mathbf{j}_s \right] \mathbb{1} \right] \right\}, \tag{A2}$$

where 1 is the $d \times d$ unit tensor. It only remains here to get the collisional integral \mathbf{Q}_{rs} corresponding to the heat flux:

$$\mathbf{Q}_{rs} \equiv \int d\mathbf{v} \frac{1}{2} m_r V^2 \mathbf{V} J_{rs}[\mathbf{v}|f_r, f_s]. \tag{A3}$$

To simplify its calculation, a useful identity for an arbitrary function $h(\mathbf{v})$ is given by

$$\int d\mathbf{v}_1 h(\mathbf{v}_1) J_{rs}[\mathbf{v}_1 | f_r, f_s] = \frac{w_{rs}}{n_s \Omega_d} \int d\mathbf{v}_1 \int d\mathbf{v}_2 f_r(\mathbf{v}_1) f_s(\mathbf{v}_2) \int d\widehat{\boldsymbol{\sigma}} \left[h(\mathbf{v}_1'') - h(\mathbf{v}_1) \right], \tag{A4}$$

with

$$\mathbf{v}_1'' = \mathbf{v}_1 - \mu_{sr}(1 + \alpha_{rs})(\hat{\boldsymbol{\sigma}} \cdot \mathbf{g}_{12})\hat{\boldsymbol{\sigma}}, \tag{A5}$$

and $\mathbf{g}_{12} = \mathbf{v}_1 - \mathbf{v}_2$. Now, we particularize to $h(\mathbf{V}) = \frac{1}{2}m_r\mathbf{V}V^2$. In this case, using (A4) one has

$$\mathbf{Q}_{rs} = \frac{w_{rs}}{n_s \Omega_d} \frac{m_r}{2} \int d\mathbf{v}_1 \int d\mathbf{v}_2 f_r(\mathbf{v}_1) f_s(\mathbf{v}_2) \int d\widehat{\boldsymbol{\sigma}} \left(V_1^{"2} \mathbf{V}_1'' - V_1^2 \mathbf{V}_1 \right). \tag{A6}$$

From the scattering rule (A5) it follows that

$$V_1''^2 \mathbf{V}_1'' - V_1^2 \mathbf{V}_1 = -\mu_{sr} (1 + \alpha_{rs}) (\widehat{\boldsymbol{\sigma}} \cdot \mathbf{g}_{12}) \left\{ \left[V_1^2 - 2\mu_{sr} (1 + \alpha_{rs}) (\widehat{\boldsymbol{\sigma}} \cdot \mathbf{g}_{12}) (\widehat{\boldsymbol{\sigma}} \cdot \mathbf{V}_1) + \mu_{sr}^2 (1 + \alpha_{rs})^2 (\widehat{\boldsymbol{\sigma}} \cdot \mathbf{g}_{12})^2 \right] \widehat{\boldsymbol{\sigma}} + \left[2(\widehat{\boldsymbol{\sigma}} \cdot \mathbf{V}_1) - \mu_{sr} (1 + \alpha_{rs}) (\widehat{\boldsymbol{\sigma}} \cdot \mathbf{g}_{12}) \right] \mathbf{V}_1 \right\}.$$
(A7)

To perform the angular integration, one needs the results

$$\int d\widehat{\boldsymbol{\sigma}} \left(\widehat{\boldsymbol{\sigma}} \cdot \mathbf{g}_{12}\right)^k \widehat{\boldsymbol{\sigma}} = B_{k+1} g_{12}^{k-1} \mathbf{g}_{12},\tag{A8}$$

$$\int d\widehat{\boldsymbol{\sigma}} \left(\widehat{\boldsymbol{\sigma}} \cdot \mathbf{g}_{12}\right)^k \widehat{\boldsymbol{\sigma}} \widehat{\boldsymbol{\sigma}} = \frac{B_k}{k+d} g_{12}^{k-2} \left(k \mathbf{g}_{12} \mathbf{g}_{12} + g_{12}^2 \mathbb{1}\right), \tag{A9}$$

 ${\rm where}^4$

$$B_k = \int d\widehat{\boldsymbol{\sigma}} \, (\widehat{\boldsymbol{\sigma}} \cdot \widehat{\mathbf{g}}_{12})^k = \Omega_d \pi^{-1/2} \frac{\Gamma\left(\frac{d}{2}\right) \Gamma\left(\frac{k+1}{2}\right)}{\Gamma\left(\frac{k+d}{2}\right)}. \tag{A10}$$

Taking into account Eqs. (A7) and (A8)–(A10), the integration over $\hat{\sigma}$ in Eq. (A6) leads to

$$\mathbf{Q}_{rs} = -\frac{w_{rs}}{n_s d(d+2)} \frac{m_r}{2} \mu_{sr} (1 + \alpha_{rs}) \int d\mathbf{v}_1 \int d\mathbf{v}_2 f_r(\mathbf{v}_1) f_s(\mathbf{v}_2)$$

$$\times \left[(d+2) V_1^2 \mathbf{g}_{12} - 4\mu_{sr} (1 + \alpha_{rs}) \left(\mathbf{g}_{12} \cdot \mathbf{V}_1 \right) \mathbf{g}_{12} - (d+4) \mu_{sr} (1 + \alpha_{rs}) g_{12}^2 \mathbf{V}_1 \right]$$

$$+3\mu_{sr}^2 (1 + \alpha_{rs})^2 g_{12}^2 \mathbf{g}_{12} + 2(d+2) \left(\mathbf{g}_{12} \cdot \mathbf{V}_1 \right) \mathbf{V}_1 \right].$$
(A11)

The corresponding integrations over velocity give the relations

$$\int d\mathbf{v}_1 \int d\mathbf{v}_2 \frac{m_r}{2} V_1^2 \mathbf{g}_{12} f_r(\mathbf{v}_1) f_s(\mathbf{v}_2) = n_s \mathbf{q}_r - \frac{d}{2m_s} p_r \mathbf{j}_s, \tag{A12}$$

$$\int d\mathbf{v}_1 \int d\mathbf{v}_2 \frac{m_r}{2} (\mathbf{g}_{12} \cdot \mathbf{V}_1) \mathbf{g}_{12} f_r(\mathbf{v}_1) f_s(\mathbf{v}_2) = n_s \mathbf{q}_r - \frac{1}{2m_s} (dp_r \mathbf{j}_s + \mathsf{P}_r \cdot \mathbf{j}_s - \mathsf{P}_s \cdot \mathbf{j}_r),$$
(A13)

$$\int d\mathbf{v}_1 \int d\mathbf{v}_2 \frac{m_r}{2} g_{12}^2 \mathbf{V}_1 f_r(\mathbf{v}_1) f_s(\mathbf{v}_2) = n_s \mathbf{q}_r + \frac{1}{2m_s} \left(dp_s \mathbf{j}_r - 2\mathsf{P}_r \cdot \mathbf{j}_s \right), \tag{A14}$$

$$\int d\mathbf{v}_1 \int d\mathbf{v}_2 \frac{m_r}{2} (\mathbf{g}_{12} \cdot \mathbf{V}_1) \mathbf{V}_1 f_r(\mathbf{v}_1) f_s(\mathbf{v}_2) = n_s \mathbf{q}_r - \frac{1}{2m_s} \mathbf{P}_r \cdot \mathbf{j}_s, \tag{A15}$$

$$\int d\mathbf{v}_1 \int d\mathbf{v}_2 \frac{m_r}{2} g_{12}^2 \mathbf{g}_{12} \qquad f_r(\mathbf{v}_1) f_s(\mathbf{v}_2) = n_s \mathbf{q}_r - \frac{m_r}{m_s} n_r \mathbf{q}_r$$
$$-\frac{1}{2m_s} \left(dp_r \mathbf{j}_s - dp_s \mathbf{j}_r + 2\mathsf{P}_r \cdot \mathbf{j}_s - 2\mathsf{P}_s \cdot \mathbf{j}_r \right). \tag{A16}$$

From Eqs. (A12)–(A15) one finally gets the expression of \mathbf{Q}_{rs} :

$$\mathbf{Q}_{rs} = \frac{\omega_{rs}}{\rho_{s}} \frac{\mu_{sr}}{d(d+2)} (1 + \alpha_{sr}) \left\{ \left[\mu_{sr} (1 + \alpha_{rs}) \left(d + 8 - 3\mu_{sr} (1 + \alpha_{rs}) \right) - 3(d+2) \right] \rho_{s} \mathbf{q}_{r} \right.$$

$$+ 3\mu_{sr}^{2} (1 + \alpha_{sr})^{2} \rho_{r} \mathbf{q}_{s} + \frac{d}{2} \left[\mu_{sr} (1 + \alpha_{rs}) \left(3\mu_{sr} (1 + \alpha_{rs}) - 4 \right) + d + 2 \right] p_{r} \mathbf{j}_{s}$$

$$+ \frac{d}{2} \mu_{sr} (1 + \alpha_{rs}) \left[d + 4 - 3\mu_{sr} (1 + \alpha_{rs}) \right] p_{s} \mathbf{j}_{r}$$

$$+ \left[\mu_{sr} (1 + \alpha_{rs}) \left(3\mu_{sr} (1 + \alpha_{rs}) - (d + 6) \right) + d + 2 \right] \mathsf{P}_{r} \cdot \mathbf{j}_{s}$$

$$+ \mu_{sr} (1 + \alpha_{rs}) \left[2 - 3\mu_{sr} (1 + \alpha_{rs}) \right] \mathsf{P}_{s} \cdot \mathbf{j}_{r} \right\},$$
(A17)

where $p_r = n_r T_r$. In the absence of diffusion and for mechanically equivalent particles, the collisional moment $\mathbf{Q}_{rs} \equiv \mathbf{Q}$ reduces to

$$\mathbf{Q} = -\omega \frac{(d-1)}{d(d+2)} (1+\alpha) \left[1 + \frac{d+8}{d-1} \frac{1-\alpha}{4} \right] \mathbf{q}. \tag{A18}$$

This expression coincides with the one previously derived in the monocomponent case. ¹⁶ Finally, let us evaluate the (dimensionless) collision integral of v^4 in the HCS, Eq. (37):

$$\Lambda_{rs} \equiv \int d\mathbf{v}^* v^{*4} J_{rs}^* [\Phi_r, \Phi_s]
= \frac{\omega_{rs}^*}{\Omega_d} \int d\mathbf{v}_2^* \int d\widehat{\boldsymbol{\sigma}} \Phi_r(v_1^*) \Phi_s(v_2^*) \left(v_1^{\prime\prime*4} - v_1^{*4}\right), \tag{A19}$$

where use has been made of the property (A4). Henceforth, we will use dimensionless quantities and, for the sake of simplicity, the asterisks will be deleted. The scattering rule (A5) gives

$$v_{1}^{\prime\prime4} - v_{1}^{4} = 2\mu_{sr}^{2} (1 + \alpha_{rs})^{2} (\widehat{\boldsymbol{\sigma}} \cdot \mathbf{g}_{12})^{2} \left[2(\widehat{\boldsymbol{\sigma}} \cdot \mathbf{v}_{1})^{2} + 2v_{1}^{2} + \frac{\mu_{sr}^{2}}{2} (1 + \alpha_{rs})^{2} (\widehat{\boldsymbol{\sigma}} \cdot \mathbf{g}_{12})^{2} \right] -4\mu_{sr} (1 + \alpha_{rs}) (\widehat{\boldsymbol{\sigma}} \cdot \mathbf{g}_{12}) (\widehat{\boldsymbol{\sigma}} \cdot \mathbf{v}_{1}) \left[v_{1}^{2} + \mu_{sr}^{2} (1 + \alpha_{rs})^{2} (\widehat{\boldsymbol{\sigma}} \cdot \mathbf{g}_{12})^{2} \right]. \tag{A20}$$

Equations (A8)-(A10) allows the angular integral to be performed with the result

$$\int d\widehat{\boldsymbol{\sigma}} \left(v_1''^4 - v_1^4 \right) = \frac{4B_2}{d+2} \mu_{sr}^2 (1 + \alpha_{rs})^2 \left[2(\mathbf{v}_1 \cdot \mathbf{g}_{12})^2 + \frac{d+4}{2} g_{12}^2 v_1^2 + \frac{3}{4} \mu_{sr}^2 (1 + \alpha_{rs})^2 g_{12}^4 \right]
- \frac{4B_2}{d+2} \mu_{sr} (1 + \alpha_{rs}) (\mathbf{v}_1 \cdot \mathbf{g}_{12}) \left[(d+2) v_1^2 + 3\mu_{sr}^2 (1 + \alpha_{rs})^2 g_{12}^2 \right].$$
(A21)

Therefore, the collision integral Λ_{rs} can be written as

$$\Lambda_{rs} = \frac{\omega_{rs}}{\Omega_d} B_2 \mu_{sr}^2 (1 + \alpha_{rs})^2 \int d\mathbf{v}_1 \int d\mathbf{v}_2 \Phi_r(v_1) \Phi_s(v_2)
\times \left\{ \frac{1}{d+2} \left[2(d+8) - 12\mu_{sr} (1 + \alpha_{rs}) + 3\mu_{sr}^2 (1 + \alpha_{rs})^2 - \frac{4(d+2)}{\mu_{sr} (1 + \alpha_{rs})} \right] v_1^4
+ 3\frac{\mu_{sr}^2 (1 + \alpha_{rs})^2}{d+2} v_2^4 + \frac{2}{d} \left[d + 2 - 6\mu_{sr} (1 + \alpha_{rs}) + 3\mu_{sr}^2 (1 + \alpha_{rs})^2 \right] v_1^2 v_2^2 \right\}.$$
(A22)

Finally, by taking into account that

$$\int d\mathbf{v}v^2 \Phi_r(v) = \frac{d}{2}\theta_r^{-1},\tag{A23}$$

we get

$$\Lambda_{rs} = \frac{\mu_{sr}(1+\alpha_{rs})}{d(d+2)} \omega_{rs}^* \left\{ 3\mu_{sr}^3 (1+\alpha_{rs})^3 \langle v^{*4} \rangle_s \right. \\
+ \left[2d + 3\mu_{sr}^2 (1+\alpha_{rs})^2 - 6\mu_{sr} (1+\alpha_{rs}) + 4 \right] \left[\mu_{sr} (1+\alpha_{rs}) - 2 \right] \langle v^{*4} \rangle_r \\
+ \frac{d(d+2)}{4} \mu_{sr} \theta_r^{-1} \theta_s^1 (1+\alpha_{rs}) \left[2d + 4 + 6\mu_{sr} (1+\alpha_{rs}) \right] \\
\times (\mu_{sr} (1+\alpha_{rs}) - 2) \right]. \tag{A24}$$

In the one-dimensional case (d=1), Eq. (A24) agrees with the results derived in Ref. 32 for the scalar Maxwell model (i.e., with $\omega_{rs}^* \propto x_s$). In addition, for mechanically equivalent particles, the results of the single gas are recovered, namely, ¹⁶

$$\Lambda_{rs} \equiv \Lambda = \frac{\omega}{23d(d+2)} (1+\alpha) \left\{ \left[12\alpha^2(\alpha - 1) + 4\alpha(4d+17) - 12(3+4d) \langle v^4 \rangle \right] + \frac{d(d+2)}{4} (1+\alpha)(4d-1-6\alpha+3\alpha^2) \right\}.$$
(A25)

APPENDIX B: DERIVATION OF THE TRANSPORT COEFFICIENTS

In this Appendix we will provide some details on the calculation of the Navier-Stokes transport coefficients appearing in the expressions (40)–(42) of the irreversible fluxes. Let us consider each flux separately.

1. Mass flux

To first order, the mass flux $\mathbf{j}_1^{(1)}$ is defined as

$$\mathbf{j}_{1}^{(1)} = m_{1} \int d\mathbf{v} \mathbf{V} f_{1}^{(1)}(\mathbf{v}).$$
 (B1)

To get this flux from Eq. (55), we need the collisional integral of m_1 **V** which has been evaluated in the Appendix A. From the linearization of Eq. (A1), one has the result

$$\int d\mathbf{v} m_1 \mathbf{V} \left(\mathcal{L}_1 f_1^{(1)} + \mathcal{M}_1 f_2^{(1)} \right) = \nu \mathbf{j}_1^{(1)}, \tag{B2}$$

where ν is the collision frequency

$$\nu = \frac{\rho \omega_{12}}{d\rho_2} \mu_{21} (1 + \alpha_{12}) = \frac{4}{d} \frac{\rho}{n(m_1 + m_2)} \left(\frac{\theta_1 + \theta_2}{\theta_1 \theta_2} \right)^{1/2} \nu_0 (1 + \alpha_{12}), \tag{B3}$$

and use has been made of Eq. (22) in the second equality. Next, we multiply both sides of Eq. (55) by $m_1\mathbf{V}$ and integrate over \mathbf{V} . The result is

$$\left(\partial_t^{(0)} + \nu\right) \mathbf{j}_1^{(1)} = -p \left(\frac{\partial}{\partial x_1} x_1 \gamma_1\right)_{p,T} \nabla x_1 - \frac{n_1 T_1}{p} \left(1 - \frac{m_1 p}{\rho T_1}\right) \nabla p. \tag{B4}$$

Note that the temperature ratio γ_1 depends on the hydrodynamic state through the concentration x_1 . The functional dependence of γ_1 on x_1 can be obtained from the HCS condition (29) by using the expressions (27) for the partial cooling rates $\zeta_r^{(0)}$.

The mass flux has the structure given by Eq. (40). Dimensional analysis shows that $D \propto T^{1/2}$, $D_p \propto T^{1/2}/p$, and $D' \propto T^{1/2}$. Consequently,

$$\partial_{t}^{(0)} \mathbf{j}_{1}^{(1)} = -\zeta^{(0)} \left(T \partial_{T} + p \partial_{p} \right) \mathbf{j}_{1}^{(1)}
= \left[\frac{m_{1} m_{2} n}{2 \rho} \zeta^{(0)} D + \rho (D_{p} + D') \left(\frac{\partial \zeta^{(0)}}{\partial x_{1}} \right)_{p, T} \right] \nabla x_{1}
+ \frac{\rho \zeta^{(0)}}{p} \left(\frac{3}{2} D_{p} + D' \right) \nabla p - \frac{\rho \zeta^{(0)}}{2 T} D_{p} \nabla T.$$
(B5)

Upon deriving this expression use has been made of the identities

$$\partial_t^{(0)} \nabla T = -\nabla \left(T \zeta^{(0)} \right) = -\zeta^{(0)} \nabla T - T \nabla \zeta^{(0)}$$

$$= -\frac{\zeta^{(0)}}{2} \nabla T - T \left[\left(\frac{\partial \zeta^{(0)}}{\partial x_1} \right)_{p,T} \nabla x_1 + \frac{\zeta^{(0)}}{p} \nabla p \right], \tag{B6}$$

$$\partial_t^{(0)} \nabla p = -\nabla \left(p \zeta^{(0)} \right) = -\zeta^{(0)} \nabla p - p \nabla \zeta^{(0)}$$

$$= -2\zeta^{(0)} \nabla p - p \left[\left(\frac{\partial \zeta^{(0)}}{\partial x_1} \right)_{p,T} \nabla x_1 - \frac{\zeta^{(0)}}{2T} \nabla T \right], \tag{B7}$$

where we have taken into account that

$$\nabla \zeta^{(0)} = \left(\frac{\partial \zeta^{(0)}}{\partial x_1}\right)_{p,T} \nabla x_1 + \left(\frac{\partial \zeta^{(0)}}{\partial p}\right)_{x_1,T} \nabla p + \left(\frac{\partial \zeta^{(0)}}{\partial T}\right)_{x_1,p} \nabla T$$

$$= \left(\frac{\partial \zeta^{(0)}}{\partial x_1}\right)_{p,T} \nabla x_1 + \frac{\zeta^{(0)}}{p} \nabla p - \frac{\zeta^{(0)}}{2T} \nabla T, \tag{B8}$$

the two latter terms coming from $\zeta^{(0)} \propto nT^{1/2} = pT^{-1/2}$. Inserting Eq. (B5) into Eq. (B4), one gets the expressions (60), (61), and (62) for the coefficients D, D_p , and D', respectively.

2. Pressure tensor

The pressure tensor $\mathsf{P}^{(1)}$ can be written as

$$\mathsf{P}^{(1)} = \mathsf{P}_1^{(1)} + \mathsf{P}_2^{(1)}, \tag{B9}$$

where the partial contribution $P_r^{(1)}$ to the pressure tensor is

$$\mathsf{P}_r^{(1)} = m_r \int d\mathbf{v} \mathbf{V} \mathbf{V} f_r^{(1)}(\mathbf{v}). \tag{B10}$$

The linearization of Eq. (A2) leads to the following expression for the collisional integral of $m_1 VV$:

$$\int d\mathbf{v} m_1 \mathbf{V} \mathbf{V} \left(\mathcal{L}_1 f_1^{(1)} + \mathcal{M}_1 f_2^{(1)} \right) = \tau_{11} \mathsf{P}_1^{(1)} + \tau_{12} \mathsf{P}_2^{(1)}, \tag{B11}$$

where

$$\tau_{11} = \frac{\omega_{11}}{d(d+2)} (1 + \alpha_{11})(d+1 - \alpha_{11}) + 2\frac{\omega_{12}}{d} \mu_{21} (1 + \alpha_{12}) \left[1 - \frac{\mu_{21} (1 + \alpha_{12})}{d+2} \right], \tag{B12}$$

$$\tau_{12} = -2 \frac{\omega_{12}}{d(d+2)} \frac{\rho_1}{\rho_2} \mu_{21}^2 (1 + \alpha_{12})^2.$$
(B13)

Now, we multiply both sides of Eq. (55) (with r=1) by $m_1\mathbf{V}\mathbf{V}$ and integrate over \mathbf{V} to get

$$\left(\partial_t^{(0)} + \tau_{11}\right) P_{1,ij}^{(1)} + \tau_{12} P_{2,ij}^{(1)} = -p_1 \Delta_{ijk\ell} \nabla_k u_\ell, \tag{B14}$$

where $p_1 = n_1 T_1$ and

$$\Delta_{ijk\ell} \equiv \delta_{ik}\delta_{j\ell} + \delta_{i\ell}\delta_{jk} - \frac{2}{d}\delta_{ij}\delta_{k\ell}. \tag{B15}$$

A similar equation can be obtained for $\mathsf{P}_2^{(1)}$ from (B14) by interchanging $1 \leftrightarrow 2$. The solution to Eq. (B14) (and its corresponding counterpart) has the form

$$P_{r,ij}^{(1)} = -\eta_r \Delta_{ijk\ell} \nabla_k u_\ell. \tag{B16}$$

According to Eq. (42), the shear viscosity coefficient η is given in terms of the coefficients η_r by

$$\eta = \eta_1 + \eta_2. \tag{B17}$$

Dimensional analysis requires that $\eta_r \propto T^{1/2}$ and so,

$$\partial_t^{(0)} \mathsf{P}_r^{(1)} = -\frac{\zeta^{(0)}}{2} \mathsf{P}_r^{(1)}. \tag{B18}$$

Insertion of this relation into Eq. (B14) yields the following set of coupled equations for the two coefficients η_r :

$$\begin{pmatrix} \tau_{11} - \frac{1}{2}\zeta^{(0)} & \tau_{12} \\ \tau_{21} & \tau_{22} - \frac{1}{2}\zeta^{(0)} \end{pmatrix} \begin{pmatrix} \eta_1 \\ \eta_2 \end{pmatrix} = \begin{pmatrix} p_1 \\ p_2 \end{pmatrix}.$$
 (B19)

Its solution is given by Eq. (68).

3. Heat flux

The heat flux $\mathbf{q}^{(1)}$ can be written as

$$\mathbf{q}^{(1)} = \mathbf{q}_1^{(1)} + \mathbf{q}_2^{(1)},\tag{B20}$$

where the partial contribution $\mathbf{q}_r^{(1)}$ is given by

$$\mathbf{q}_r^{(1)} = \frac{m_r}{2} \int d\mathbf{v} V^2 \mathbf{V} f_r^{(1)}(\mathbf{v}). \tag{B21}$$

To get the explicit expressions for the fluxes $\mathbf{q}_r^{(1)}$ we proceed in a similar way as in the case of the pressure tensor. First, linearization of Eq. (A17) leads to

$$\int d\mathbf{v} \frac{m_1}{2} V^2 \mathbf{V} \left(\mathcal{L}_1 f_1^{(1)} + \mathcal{M}_1 f_2^{(1)} \right) = \beta_{11} \mathbf{q}_1^{(1)} + \beta_{12} \mathbf{q}_2^{(1)} + A_{12} \mathbf{j}_1^{(1)}, \tag{B22}$$

where

$$\beta_{11} = -\frac{\omega_{11}}{4} \frac{(1+\alpha_{11})}{d(d+2)} \left[\alpha_{11}(d+8) - 5d - 4\right] - \omega_{12}\mu_{21} \frac{(1+\alpha_{12})}{d(d+2)} \times \left\{\mu_{21}(1+\alpha_{12})\left[d+8 - 3\mu_{21}(1+\alpha_{12})\right] - 3(d+2)\right\},\tag{B23}$$

$$\beta_{12} = -3\omega_{12}\mu_{21}^3 \frac{(1+\alpha_{12})^3}{d(d+2)} \frac{\rho_1}{\rho_2},\tag{B24}$$

$$A_{12} = -\frac{\omega_{11}}{8} \frac{(1+\alpha_{11})}{d(d+2)} \left[\alpha_{11}(d^2 - 2d - 8) + 3d(d+2) \right] \frac{T_1}{m_1} - \frac{\omega_{12}}{2} \mu_{21} \frac{(1+\alpha_{12})}{d}$$

$$\times \left\{ \mu_{21}(1+\alpha_{12}) \left[d - 3\mu_{21}(1+\alpha_{12}) + 2 \right] \frac{T_2}{m_2} - \frac{x_1}{x_2} \left[d + 3\mu_{21}^2 (1+\alpha_{12})^2 - 6\mu_{21}(1+\alpha_{12}) + 2 \right] \frac{T_1}{m_2} \right\}.$$
(B25)

Upon writing Eq. (B22) use has been made of the relation $\mathbf{j}_{1}^{(1)} = -\mathbf{j}_{2}^{(1)}$. The corresponding expressions for β_{22} , β_{21} , and A_{21} can be easily obtained from Eqs. (B23)–(B25) by the change $1 \leftrightarrow 2$. From Eq. (55), one gets

$$\left(\partial_{t}^{(0)} + \beta_{11}\right) \mathbf{q}_{1}^{(1)} + \beta_{12} \mathbf{q}_{2}^{(1)} = -A_{12} \mathbf{j}_{1}^{(1)} - \frac{d+2}{2} \frac{nT^{2}}{m_{1}} \frac{\partial}{\partial x_{1}} \left[\left(1 + \frac{c_{1}}{2} \right) x_{1} \gamma_{1}^{2} \right] \nabla x_{1}$$

$$- \frac{d+2}{2} \frac{n_{1} T_{1}^{2}}{m_{1} p} \left(1 - \frac{m_{1} p}{\rho T_{1}} + \frac{c_{1}}{2} \right) \nabla p$$

$$- \frac{d+2}{2} \frac{n_{1} T_{1}^{2}}{m_{1} T} \left(1 + \frac{c_{1}}{2} \right) \nabla T, \tag{B26}$$

where

$$c_r = \frac{2}{d(d+2)} \frac{m_r^2}{n_r T_r^2} \int d\mathbf{v} V^4 f_r^{(0)} - 2.$$
 (B27)

The coefficients c_r have been obtained in Section III.

The solution to Eq. (B26) can be written as

$$\mathbf{q}_r^{(1)} = -T^2 D_r'' \nabla x_1 - L_r \nabla p - \lambda_r \nabla T. \tag{B28}$$

The total heat flux defines the transport coefficients D'', L, and λ through Eq. (41). According to Eqs. (B20) and (B28), these transport coefficients are given in terms of their partial contributions D''_r , L_r , and λ_r as

$$D'' = D_1'' + D_2'', \quad L = L_1 + L_2, \quad \lambda = \lambda_1 + \lambda_2.$$
(B29)

From dimensional analysis, $D_r'' \propto T^{-1/2}$, $L_r \propto T^{3/2}/p$, and $\lambda_r \propto T^{1/2}$. Consequently,

$$\partial_t^{(0)} \mathbf{q}_r^{(1)} = \left[\frac{3}{2} \zeta^{(0)} T^2 D_r'' + \left(\frac{\partial \zeta^{(0)}}{\partial x_1} \right)_{p,T} (p L_r + T \lambda_r) \right] \nabla x_1$$

$$+ \zeta^{(0)} \left(\frac{5}{2} L_r + \frac{T \lambda_r}{p} \right) \nabla p + \zeta^{(0)} \left(\lambda_r - \frac{p L_r}{2T} \right) \nabla T.$$
(B30)

Substitution of Eq. (B30) into Eq. (B26) and taking into account the expression (40) for the mass flux, one arrives at the coupled set of equations (72) for the partial contributions D''_r , L_r , and λ_r .

ACKNOWLEDGMENTS

Partial support from the Ministerio de Ciencia y Tecnología (Spain) through Grant No. FIS2004-01399 (partially financed by FEDER funds) is acknowledged. A. A. is grateful to the Fundación Ramón Areces (Spain) for a predoctoral fellowship.

^{*} E-mail: vicenteg@unex.es

[†] E-mail: aavivas@unex.es

¹ A. V. Bobylev, J. A. Carrillo, and I. M. Gamba, On some properties of kinetic and hydrodynamic equations for inelastic interactions, *J. Stat. Phys.* **98**:743–773 (2000).

J. A. Carrillo, C. Cercignani, and I. M. Gamba, Steady states of a Boltzmann equation for driven granular media, Phys. Rev. E 62:7700-7707 (2000).

- ³ E. Ben-Naim and P. L. Krapivsky, Multiscaling in inelastic collisions, *Phys. Rev. E* **61**:R5–R8 (2000).
- ⁴ M. H. Ernst and R. Brito, Scaling solutions of inelastic Boltzmann equations with over-populated high energy tails, *J. Stat. Phys.* 109:407–432 (2002).
- ⁵ A. Baldasarri, U. Marini Bettolo Marconi, and A. Puglisi, Influence of correlations on the velocity statistics of scalar granular gases, *Europhys. Lett.* **58**:14–20 (2002).
- ⁶ P. L. Krapivsky and E. Ben-Naim, Scaling, multiscaling, and nontrivial exponents in inelastic collision processes, *Phys. Rev. E* 66:011309 (2002).
- A. V. Bobylev and C. Cercignani, Self-similar asymptotics for the Boltzmann equation with inelastic and elastic interactions, J. Stat. Phys. 110:333–375 (2003).
- ⁸ A. V. Bobylev, C. Cercignani, and G. Toscani, Proof of an asymptotic property of self-similar solutions of the Boltzmann equation for granular materials, *J. Stat. Phys.* **111**:403–416 (2003).
- ⁹ R. Brito and M. H. Ernst, Anomalous velocity distributions in inelastic Maxwell gases, cond-mat/0310406.
- ¹⁰ M. H. Ernst and R. Brito, Driven inelastic Maxwell models with high energy tails, *Phys. Rev. E* **65**:040301(R) (2002).
- A. Santos and M. H. Ernst, Exact steady-state solution of the Boltzmann equation: A driven one-dimensional inelastic Maxwell gas, *Phys. Rev. E* 68:011305 (2003).
- ¹² C. Cercignani, Shear flow of a granular fluid, J. Stat. Phys. **102**:1407–1415 (2001).
- ¹³ V. Garzó, Nonlinear transport in inelastic Maxwell mixtures under simple shear flow, J. Stat. Phys. 112:657–683 (2003).
- ¹⁴ J. M. Montanero and V. Garzó, Rheological properties in a low-density granular mixture, *Physica A* **310**:17–38 (2002).
- ¹⁵ J. M. Montanero and V. Garzó, Energy nonequipartition in a sheared granular mixture, Mol. Sim. 29:357–362 (2003).
- ¹⁶ A. Santos, Transport coefficients of d-dimensional inelastic Maxwell models, *Physica A* **321**:442–466 (2003).
- ¹⁷ S. Chapman and T. G. Cowling, The Mathematical Theory of Nonuniform Gases (Cambridge University Press, Cambridge, 1970).
- ¹⁸ J. J. Brey, J. W. Dufty, C. S. Kim, and A. Santos, Hydrodynamics for granular flow at low density, *Phys. Rev. E* 58:4638–4653 (1998).
- ¹⁹ V. Garzó and J. M. Montanero, Transport coefficients of a heated granular gas, Physica A 313:336–356 (2002).
- ²⁰ S. R. de Groot and P. Mazur, *Nonequilibrium Thermodynamics* (Dover, New York, 1984).
- ²¹ V. Garzó and J. W. Dufty, Hydrodynamics for a granular binary mixture at low-density, *Phys. Fluids* **14**:1476–1490 (2002).
- ²² V. Garzó and J. W. Dufty, Homogeneous cooling state for a granular mixture, *Phys. Rev. E* **60**:5706–5713 (1999).
- J. M. Montanero and V. Garzó, Monte Carlo simulation of the homogeneous cooling state for a granular mixture, Granular Matter 4:17-24 (2002).
- ²⁴ J. W. Dufty and V. Garzó, Mobility and diffusion in granular fluids, J. Stat. Phys. **105**:723–744 (2001).
- J. M. Montanero and V. Garzó, Shear viscosity for a heated granular binary mixture at low-density, Phys. Rev. E 67:021308 (2003).
- ²⁶ V. Garzó and J. M. Montanero, Diffusion of impurities in a granular gas, *Phys. Rev. E* **69**:021301 (2004).
- ²⁷ E. Ben-Naim and P. L. Krapivsky, Impurity in a granular fluid, Eur. Phys. J. E 8:507-515 (2002).
- ²⁸ A. V. Bobylev and C. Cercignani, Moment equations for a granular material in a thermal bath, J. Stat. Phys. 106:547–567 (2002).
- ²⁹ V. Garzó and A. Santos, Kinetic Theory of Gases in Shear Flows. Nonlinear Transport (Kluwer Academic Publishers, Dordrecht, 2003).
- ³⁰ P. A. Martin and J. Piasecki, Thermalization of a particle by dissipative collisions, Europhys. Lett. 46:613–616 (1999).
- A. Barrat and E. Trizac, Lack of energy equipartition in homogeneous heated binary granular mixtures, Granular Matter 4:57-63 (2002).
- ³² U. M. B. Marconi and A. Puglisi, Mean-field model of free-cooling inelastic mixtures, *Phys. Rev. E* **65**:051305 (2002).
- ³³ U. M. B. Marconi and A. Puglisi, Steady state properties of a mean field model of driven inelastic mixtures, *Phys. Rev. E* 66:011301 (2002).
- ³⁴ S. Dahl, C. Hrenya, V. Garzó, and J. W. Dufty, Kinetic temperatures for a granular mixture, *Phys. Rev. E* **66**:041301 (2002).
- P. E. Krouskop and J. Talbot, Mass and size effects in three-dimensional vibrofluidized granular mixtures, Phys. Rev. E 68:021304 (2003).
- ³⁶ Hong-qiang Wang, Guo-jun Jin, and Yu-qiang Ma, Simulation study on kinetic temperatures of vibrated binary granular mixtures, Phys. Rev. E 68:031301 (2003).
- ³⁷ R. D. Wildman and D. J. Parker, Coexistence of two granular temperatures in binary vibrofluidized beds, *Phys. Rev. Lett.* 88:064301 (2002).
- ³⁸ K. Feitosa and N. Menon, Breakdown of energy equipartition in a 2D binary vibrated granular gas, Phys. Rev. Lett. 88:198301 (2002).
- ³⁹ G. A. Bird, Molecular Gas Dynamics and the Direct Simulation Monte Carlo of Gas Flows (Clarendon, Oxford, 1994).
- ⁴⁰ T. P. C. van Noije and M. H. Ernst, Velocity distributions in homogeneous granular fluids: the free and the heated case, Granular Matter 1:57–64 (1998).
- ⁴¹ J. J. Brey, M. J. Ruiz-Montero, D. Cubero, and R. García-Rojo, Self-diffusion in freely evolving granular gases, *Phys. Fluids* 12:876–883 (2000).